New customer information posters

Live in week commencing 13/07

Customer information posters (Tube/Rail/Bus)

'Hotspot locations' - 60 stations softening of n



The busiest times at this station are 05:45 - 08:15 and 16:00 - 17:30

If possible please travel outside of these times and use existing or newly introduced walking or cycling options.

We are running public transport to help Londoners who need to travel, to do so safely and sustainably.

Visit tfl.gov.uk/coronavirus





MAYOR OF LONDON



End of face covering distribution (ahead of w/c 13/07)

> Free face covering distribution ends on Sunday 12 July





Since 8 June we've handed out more than 320,000 free face coverings to help Londoners adapt to the new rules.

Please ensure you bring your own face covering and wear it over your mouth and nose at all times. Some exemptions apply.

For these and further information, including how to make your own face covering, visit tfl.gov.uk/coronavirus

MAYOR OF LONDON





New customer information posters

Live from 03 July 2020
Posters in and around stations and shelters (all modes)

Face Covering LU

You must wear a face covering on public transport Please ensure your covering covers your mouth and nose at all times. Some exemptions apply. For these and further information visit tfl.gov.uk/coronavirus TRANSPORT MAYOR OF LONDON FOR LONDON **Face Covering Concessions**



Face Covering Concessions
-Trams





Face Covering TfL Piers





New customer information posters

Live from 19 June 2020
Posters in and around stations and shelters (all modes)

Face Covering LU

You must wear a face covering on public transport Please ensure your covering covers your mouth and nose at all times. Some exemptions apply. For these and further information visit tfl.gov.uk/coronavirus TRANSPORT MAYOR OF LONDON FOR LONDON **Face Covering Concessions**



Face Covering Concessions
-Trams






Face Covering TfL Piers






LU Tell us what you think poster



Overground Welcome poster template





Customer information vinyls (TfL Rail, DLR, and Trams)

TfL Rail byelaw notice vinyl

DLR byelaw notice vinyl. Also a variation for Trams

Face coverings

Instruction under TfL railway byelaws

Face coverings that cover the nose and mouth and attach behind the ears, or tie behind the head must be worn by passengers at all times in this station and on its platforms.

The above requirements do not apply

- · To children under the age of II
- · To persons using an oxygen mask to breathe
- In circumstances detailed in TfL's face coverings exemptions list published on the TfL website and available at stations

It is an offence to act in breach of the above instruction and offenders may be fined up to £1,000 on conviction.

This notice will remain effective until further notice.

Public access to our rail services is also restricted to persons wearing a face covering.

MAYOR OF LONDON



Face coverings

Instruction under TfL railway byelaws

Face coverings that cover the nose and mouth and attach behind the ears, or tie behind the head must be worn by passengers at all times in this station and on its platforms.

The above requirements do not apply

- · To children under the age of II
- · To persons using an oxygen mask to breathe
- In circumstances detailed in TfL's face coverings exemptions list published on the TfL website and available at stations

It is an offence to act in breach of the above instruction and offenders may be fined up to £1.000 on conviction.

This notice will remain effective until further notice.

Public access to our rail services is also restricted to persons wearing a face covering.

MAYOR OF LONDON

Transport for London's face coverings exemptions list

The requirement to wear a face covering on TfL's stations, platforms and services does not apply to:

- · Children under the age of II
- Employees of, or persons providing agreed services to, TfL
- Police constables (including British Transport Police officers) acting in the course of their duty
- Members or employees of the emergency services responding to an emergency

You also do not need to wear a face covering if you have a good reason not to; such as:

- If you have a physical or mental illness or impairment, or a disability that means you cannot put on, wear or remove a face covering
- If putting on, wearing or removing a face covering would cause you severe distress
- If you are travelling with, or providing assistance to, someone who relies on lip reading to communicate
- If you are travelling to avoid injury or escape the risk of harm, and you do not have a face covering with you
- If you need to remove it during your journey to avoid harm or injury or the risk of harm or injury to yourself or others
- If you need to eat, drink, or take medication you can remove your face covering
- If you are asked to remove your face covering by a police officer or other official, for example to check your railcard





New customer information posters

Live in week commencing 15 June 2020 Posters in and around stations and shelters (all modes)

Face Covering LU

You must wear a face covering on public transport For further information visit tfl.gov.uk/coronavirus Live TRANSPORT MAYOR OF LOND FOR LONDON **Face Covering Concession**

Face Covering TfL Piers







Face Covering Non-TfL Piers



Public Toilet Underground



Night Services Network



EAL Open

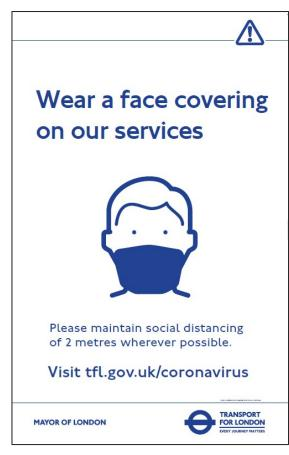




Customer information posters

Live in week commencing 28 May 2020
Posters in and around stations and
shelters (all modes)









Customer information posters

Live from 15 May 2020
Posters in and around stations and shelters (all modes)

Avoid Public transport



Face coverings



Hotspots / busy times

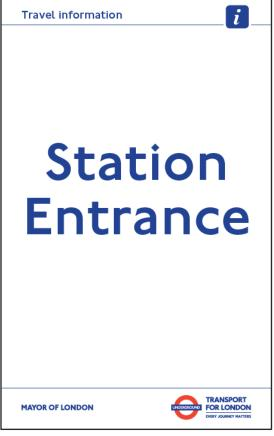




Multi-lingual poster



Station Entrance



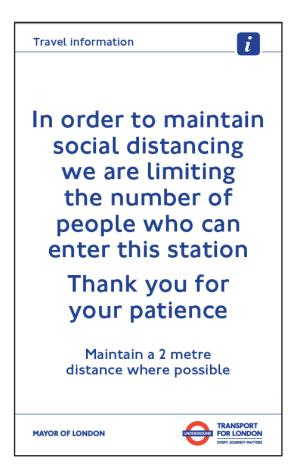
Station Exit





Customer information posters (Tube, DLR and Overground)

Passenger flow (external)



One way system



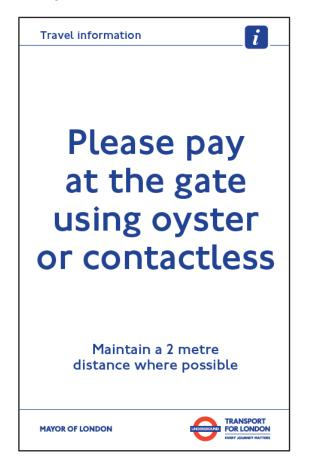
One way system





Customer information posters (Tube, DLR and Overground)

Payments



Social distancing



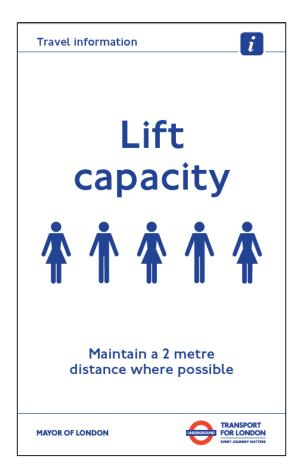
Escalators



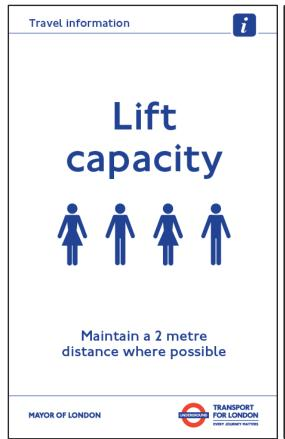


Customer information posters (Tube, trams, DLR, Overground & bus)

Lift capacity (5 people)



Lift capacity (4 people)



Hot weather Poster





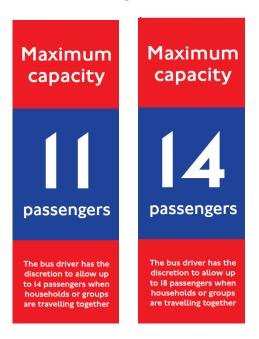
New signage

Live from 11 July on all bus routes

Signage

Communicating the change in capacity on buses following the social distancing change from 2m to 1m +. Double deck vehicle capacity changed from 20 passengers to 30; single deck vehicle capacity is either 11 or 14, depending on vehicle type. Stickers on front doors of vehicles:

Stickers for single deck vehicles:



Sticker for double deck vehicles:





New signage

Live from 30 May 2020 on selected bus routes

Signage

Communicating the need for customers to use the front doors of buses once again. This is on selected routes from 30 May. Also new capacity limits have been implemented (new and amended signage for doors)





Signage

Live from 23 May 2020 on selected bus routes

Bus signage

Communicating the need for customers to touch in again when travelling on selected routes from 23 May



Fares in operation on this route

You must touch in or you risk a fine



May 23

You must touch in





Signage

Live from 18 May 2020 Customer information signage in and around stations and bus shelters

Signage – social distancing (bus – interiors/exteriors)



This screen is sealed to protect you and the driver



There may be more space upstairs















Signage – social distancing (bus - stops/shelters)













Signage – social distancing (at stations)

Entrance / Exits signs




Passenger flows



Ticket machines








Signage – social distancing (at stations)

Station gatelines



Floor vinyls






Signs



Passenger flows – one way systems





Signage – social distancing (at stations)

Station escalators

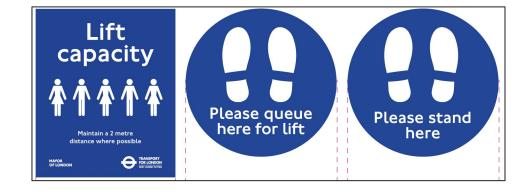




Lifts (4 capacity)



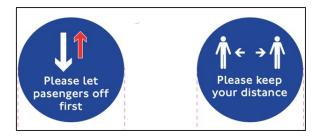
Lifts (5 capacity)





Signage – social distancing (train)

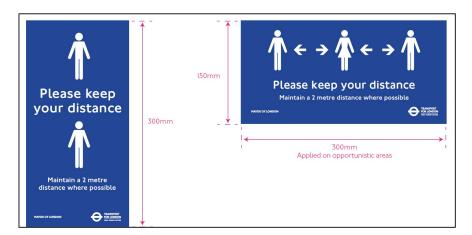
Station exteriors



Seating areas



General use





Network PA announcements

In all stations

Customer information posters (Tube/Rail/Bus)

'Hotspot locations' - 60 stations softening of n



The busiest times at this station are 05:45 - 08:15 and 16:00 - 17:30

If possible please travel outside of these times and use existing or newly introduced walking or cycling options.

We are running public transport to help Londoners who need to travel, to do so safely and sustainably.

Visit tfl.gov.uk/coronavirus





MAYOR OF LONDON



End of face covering distribution (ahead of w/c 13/07)

> Free face covering distribution ends on Sunday 12 July





Since 8 June we've handed out more than 320,000 free face coverings to help Londoners adapt to the new rules.

Please ensure you bring your own face covering and wear it over your mouth and nose at all times. Some exemptions apply.

For these and further information, including how to make your own face covering, visit tfl.gov.uk/coronavirus

MAYOR OF LONDON





New customer information posters

Live from 03 July 2020
Posters in and around stations and shelters (all modes)

Face Covering LU

You must wear a face covering on public transport Please ensure your covering covers your mouth and nose at all times. Some exemptions apply. For these and further information visit tfl.gov.uk/coronavirus TRANSPORT MAYOR OF LONDON FOR LONDON **Face Covering Concessions**



Face Covering Concessions
-Trams





Face Covering TfL Piers





New customer information posters

Live from 19 June 2020
Posters in and around stations and shelters (all modes)

Face Covering LU

You must wear a face covering on public transport Please ensure your covering covers your mouth and nose at all times. Some exemptions apply. For these and further information visit tfl.gov.uk/coronavirus TRANSPORT MAYOR OF LONDON FOR LONDON **Face Covering Concessions**



Face Covering Concessions
-Trams






Face Covering TfL Piers






LU Tell us what you think poster



Overground Welcome poster template





Customer information vinyls (TfL Rail, DLR, and Trams)

TfL Rail byelaw notice vinyl

DLR byelaw notice vinyl. Also a variation for Trams

Face coverings

Instruction under TfL railway byelaws

Face coverings that cover the nose and mouth and attach behind the ears, or tie behind the head must be worn by passengers at all times in this station and on its platforms.

The above requirements do not apply

- · To children under the age of II
- · To persons using an oxygen mask to breathe
- In circumstances detailed in TfL's face coverings exemptions list published on the TfL website and available at stations

It is an offence to act in breach of the above instruction and offenders may be fined up to £1,000 on conviction.

This notice will remain effective until further notice.

Public access to our rail services is also restricted to persons wearing a face covering.

MAYOR OF LONDON



Face coverings

Instruction under TfL railway byelaws

Face coverings that cover the nose and mouth and attach behind the ears, or tie behind the head must be worn by passengers at all times in this station and on its platforms.

The above requirements do not apply

- · To children under the age of II
- · To persons using an oxygen mask to breathe
- In circumstances detailed in TfL's face coverings exemptions list published on the TfL website and available at stations

It is an offence to act in breach of the above instruction and offenders may be fined up to £1.000 on conviction.

This notice will remain effective until further notice.

Public access to our rail services is also restricted to persons wearing a face covering.

MAYOR OF LONDON

Transport for London's face coverings exemptions list

The requirement to wear a face covering on TfL's stations, platforms and services does not apply to:

- · Children under the age of II
- Employees of, or persons providing agreed services to, TfL
- Police constables (including British Transport Police officers) acting in the course of their duty
- Members or employees of the emergency services responding to an emergency

You also do not need to wear a face covering if you have a good reason not to; such as:

- If you have a physical or mental illness or impairment, or a disability that means you cannot put on, wear or remove a face covering
- If putting on, wearing or removing a face covering would cause you severe distress
- If you are travelling with, or providing assistance to, someone who relies on lip reading to communicate
- If you are travelling to avoid injury or escape the risk of harm, and you do not have a face covering with you
- If you need to remove it during your journey to avoid harm or injury or the risk of harm or injury to yourself or others
- If you need to eat, drink, or take medication you can remove your face covering
- If you are asked to remove your face covering by a police officer or other official, for example to check your railcard





New customer information posters

Live in week commencing 15 June 2020 Posters in and around stations and shelters (all modes)

Face Covering LU

You must wear a face covering on public transport For further information visit tfl.gov.uk/coronavirus Live TRANSPORT MAYOR OF LOND FOR LONDON **Face Covering Concession**



Face Covering TfL Piers





Face Covering Non-TfL Piers



Public Toilet Underground



Night Services Network



EAL Open






Customer information posters

Live in week commencing 28 May 2020
Posters in and around stations and
shelters (all modes)









Customer information posters

Live from 15 May 2020
Posters in and around stations and shelters (all modes)

Avoid Public transport



Face coverings



Hotspots / busy times

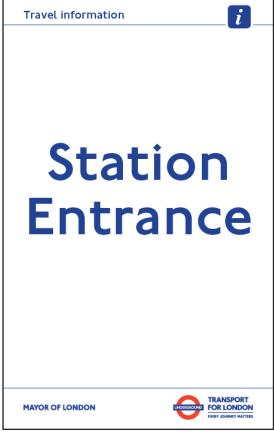




Multi-lingual poster



Station Entrance




Station Exit





Customer information posters (Tube, DLR and Overground)

Passenger flow (external)



One way system




One way system





Customer information posters (Tube, DLR and Overground)

Payments



Social distancing




Escalators



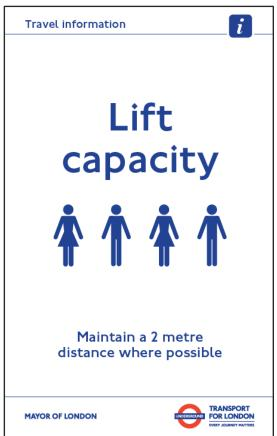


Customer information posters (Tube, trams, DLR, Overground & bus)

Lift capacity (5 people)



Lift capacity (4 people)



Hot weather Poster





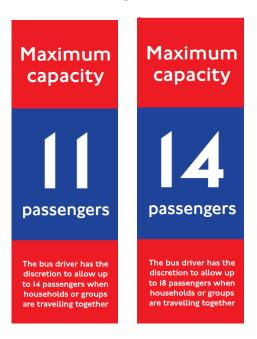
New signage

Live from 11 July on all bus routes

Signage

Communicating the change in capacity on buses following the social distancing change from 2m to 1m +. Double deck vehicle capacity changed from 20 passengers to 30; single deck vehicle capacity is either 11 or 14, depending on vehicle type. Stickers on front doors of vehicles:

Stickers for single deck vehicles:



Sticker for double deck vehicles:





New signage

Live from 30 May 2020 on selected bus routes

Signage

Communicating the need for customers to use the front doors of buses once again. This is on selected routes from 30 May. Also new capacity limits have been implemented (new and amended signage for doors)





Signage

Live from 23 May 2020 on selected bus routes

Bus signage

Communicating the need for customers to touch in again when travelling on selected routes from 23 May



Fares in operation on this route

You must touch in or you risk a fine



May 23

St

n

You must touch in



Signage

Live from 18 May 2020 Customer information signage in and around stations and bus shelters

Signage – social distancing (bus – interiors/exteriors)



This screen is sealed to protect you and the driver



There may be more space upstairs TRANSPORT FOR LONDON

MAYOR OF LONDON







Maximum capacity passengers The bus driver has the discretion to allow up to 14 passengers when ouseholds or groups

Maximum No Entry capacity passengers Board at The bus driver has the discretion to allow up front doors to 25 passengers when only ouseholds or groups are travelling together







Signage – social distancing (bus - stops/shelters)













Signage – social distancing (at stations)

Entrance / Exits signs




Passenger flows



Ticket machines








Signage – social distancing (at stations)

Station gatelines



Floor vinyls

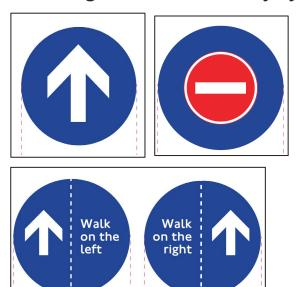




Signs



Passenger flows – one way systems





Signage – social distancing (at stations)

Station escalators






Lifts (4 capacity)



Lifts (5 capacity)





Signage – social distancing (train)

Station exteriors



Seating areas



General use

