
Routemaster

Moquette Specifcation

Standard Ref. EKFE88

Priority

Ref. EKGE89



The Priority Moquette has been designed to compliment the interior design whilst highlighting the purpose of priority seats. The Priority Moquette design is a working concept and may be subject to change.

Please notice that all colours in this document are NOT representative of the actual tuft

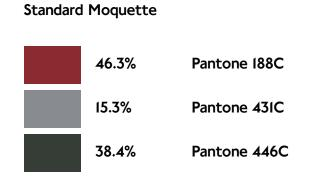




Approved option for message that should be applied to the priority seats.

Moquette Colour and Pattern Specification

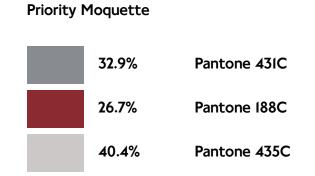




	_		
Ŷ			
		,	
	•		
Pantone 188C	Pantone 431C	Pantone 446C	

Moquette Colour and Pattern Specification

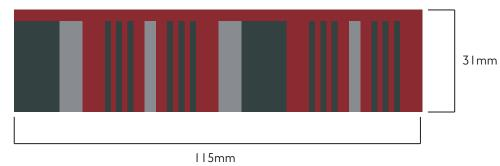




			•		
•					
Pantone 431C	Pantone 435C	ne 435C Pantone 188C			

Moquette Tile Size and Orientation





Seat fabric direction during weaving



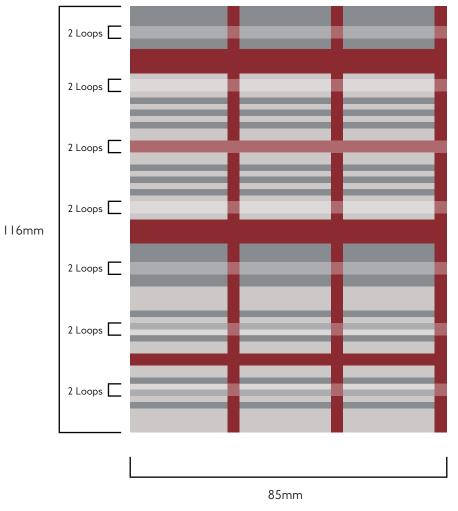
Seat fabric direction when upholstered

Overall tile repeat size 115 x 31mm.

This visual shows the Standard Moquette only.

The tile size may need to be adjusted to suit individual loom specifications. The supplier's final proposal should be approved by TfL before manufacture.






Seat fabric direction during weaving and when upholstered

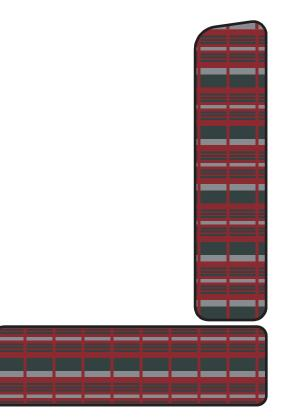
Overall tile repeat size 85 x 116mm.

This visual shows the Priority Moquette only.

The tile size may need to be adjusted to suit individual loom specifications. The supplier's final proposal should be approved by TfL before manufacture.

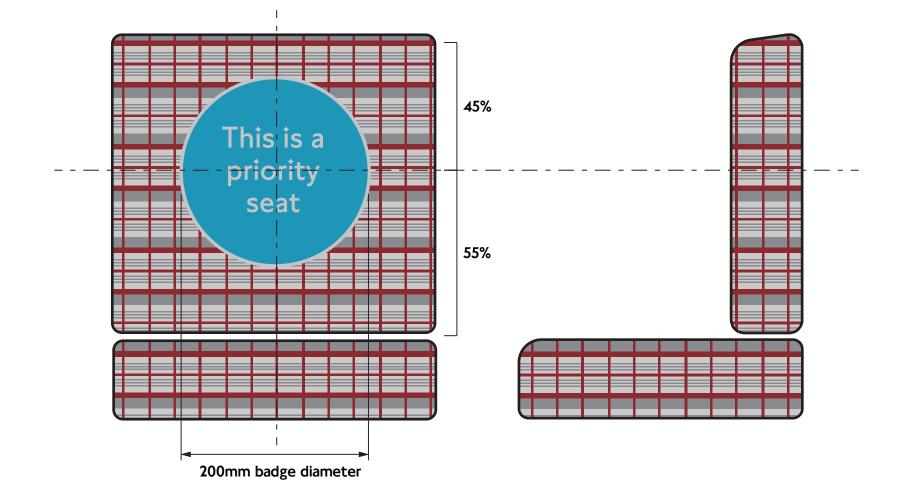
Standard Seat Upholstery





Priority Badge Size and Position





Priority Badge is positioned above the horizontal centreline on the seat.